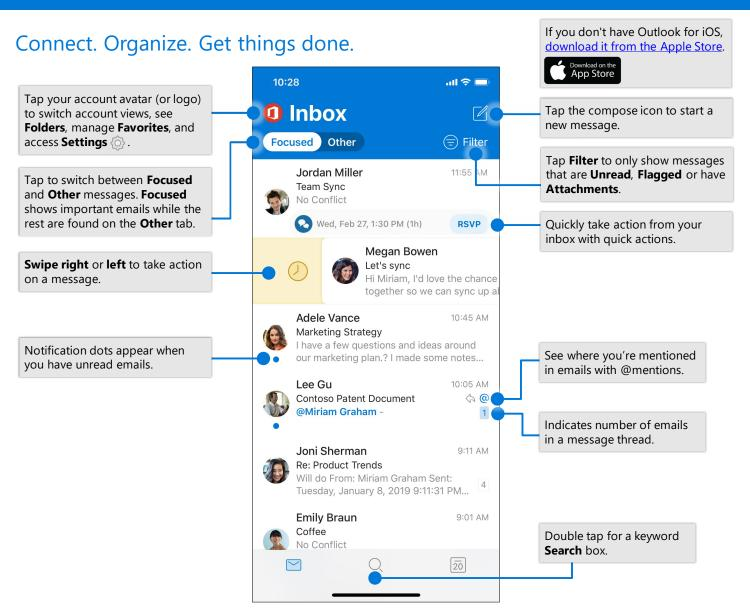
Cheat sheet - Outlook for iOS





Change settings

\times	Settings		Edit	\checkmark
Mail			Q Search Folders & Groups	
Notifications Default	> jonis@lucernepubintl.com >	Tap Swipe Options > Swipe Right or Swipe Left and select an action.	Favorites	
Signature Swipe Options	Get Outlook for iOS > Set Up / Archive >	Tap Focused Inbox to turn Focused Inbox	Folders	From the account and folder view, ta
Focused Inbox Badge Count	Focused Inbox >	on or off. Tap Organize by	$ \begin{array}{c} & & \\ & &$	the pencil to add and manage your Favorites .
Organize By Th	nread	Thread to arrange messages as conversation threads.	$\Box = Drafts$ $\Box = Archive$	

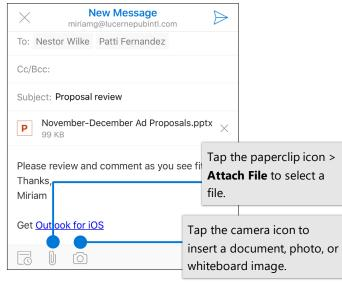
Add a favorite folder

Cheat sheet - Outlook for iOS

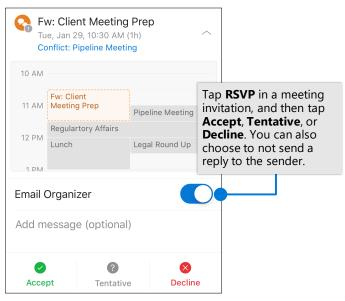
Find folders

Office 365 miriamg@lucernepubintl.	com		
Favorites	∂ ilter		
Og Marketing	4 ³ PM		
Marketing Sync	Tap Menu , and then press and hold an account icon to see a list o		
Og Business Develo			
lnbox	16 SVP		
E Drafts	2		

Attach a file or image



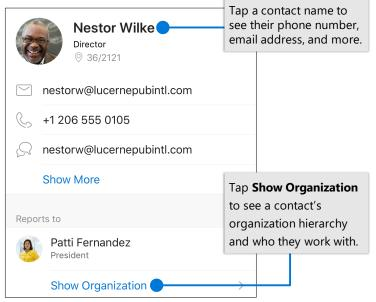
RSVP to an invitation



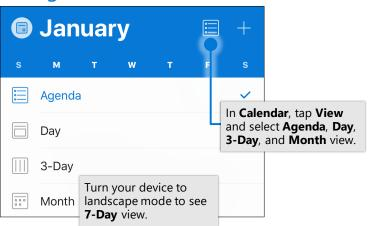
Mark and flag messages

<				
Budget status update	Ī			
Alex Wilber To Patti Fernandez, Jordan Hi team,	n Mill	10:2 er, + 1	then Swipe custo	message, tap and tap Mark or Flag . es can also be omized to mark or a message.
The month is almost over. @Jor you take point on leading this mostatus deck?				

View contact cards



Change calendar view



© 2019 Microsoft Corporation. All rights reserved.